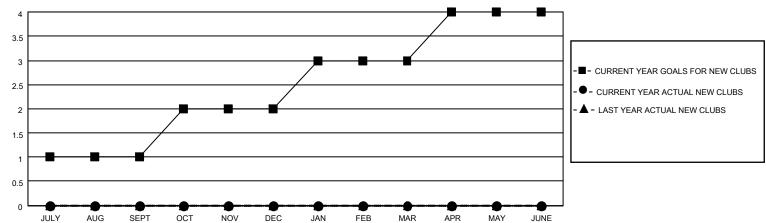
## MONTHLY MEMBERSHIP PROGRESS REPORT

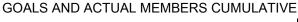
## **LOCATION MASSACHUSETTS**

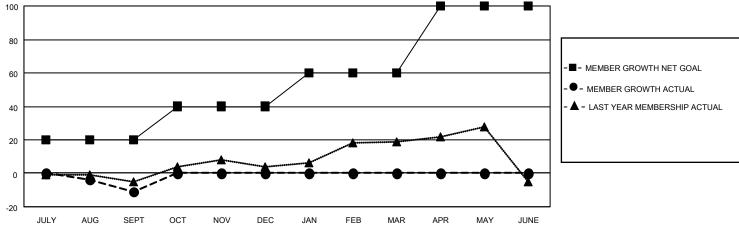
## District 33 Y

Clubs RESULTS FOR 2022-2023				Members RESULTS FOR 2022-2023			
JULY/AUG/SEPT	1	0	0	JULY/AUG/SEPT	20	8	19
OCT/NOV/DEC	1	0	0	OCT/NOV/DEC	20	0	0
JAN/FEB/MAR	1	0	0	JAN/FEB/MAR	20	0	0
APR/MAY/JUNE	1	0	0	APR/MAY/JUNE	40	0	0

## GOALS AND ACTUAL NEW CLUBS CUMULATIVE







DROPPED CLUBS: 0		5 CLUBS OF 34 ADDED 1 OR	GENDER DISTRIBUTION		
		MORE NEW MEMBERS	MALE 538 (63.67%)		
			FEMALE	307 (36.33%)	
DROPPED MEMBERS			NON BINARY	0 (0.00%)	
			PREFER NOT TO ANSWER	0 (0.00%)	
DECEASED	1				
CLUB CANCELLED	0	CLICK HERE FOR CUMULATIVE	TOTAL FAMILY UNIT MEMBERS 171		
OTHER	18	MEMBERSHIP DATA			
TOTAL	19		FAMILY MEMBERS PAYING HALF DUES 87		

Results as of: 9/30/2022